

ANNUAL MEETING 2022

OUR FUTURE

## Intersectoral collaboration

How to strengthen Intersectoral collaboration implementation?

Rachel Lozano, ICSC helpdesk, GNC Inès Lezama, NCC, Ethiopia

GNC annual meeting- side event, January 31st

## A new acronym: ICSC

ICSC = Inter Cluster/Sector Collaboration

To encompass both sector and cluster mechanisms

"Inter-Cluster/Sector Collaboration (ICSC) refers to the joint actions carried out by relevant clusters/sectors to coordinate joint responses with their partners towards a common objective." To
replace ISC:
Intersectoral
Collaboration



Date: 31.01.2023

## **HOW TO IMPLEMENT ICSC? NEW DOCUMENTS**

#### 1) Introduction to ICSC

- 1) What is inter-cluster / sector collaboration?
- 2) Why is ICSC important?
- 3) How is ICSC carried out?

#### 4) ICSC along the Humanitarian Program Cycle:

- Step 1: Needs assessment and analysis
- Step 2: Strategic planning
- Step 3: Resource Mobilization
- Step 4: Implementation and monitoring
- Step 5: Operational peer review and evaluation

#### + Some annexes:

Annex 1: How to define the convergence areas? Example from DRC

<u>Annex 2</u>: example of intersectoral package at HH, community and health facility level from Yemen

Annex 3: examples of indicators for the joint workplan, ex of South Sudan

<u>Annex 4</u>: Develop joint advocacy strategies and notes to donors to fund inter-sectoral programs .











What is "Inter-Cluster / Sector Collaboration (ICSC)"?

This document is to be used as a guidance to help cluster/sector national coordination teams to initiate, implement and monitor Inter-cluster/sector collaboration at country level. The different steps follow the humanitarian program cycle to align intersectoral projects with other projects.

Please note, ICSC is replacing the previously used acronym, ISC.

#### 1. What is inter-cluster / sector collaboration?

Inter-Cluster/Sector Collaboration (ICSC)¹ refers to the **joint actions** carried out by relevant clusters/sectors **to coordinate joint responses with their partners** towards a common objective. Joint programs are delivered at the same time, in the same place, for the same people based on prioritization of needs to achieve a jointly agreed outcome.



ANNUAL MEETING

2022

OUR FUTURE

Date: 31.01.2023

#### HOW TO IMPLEMENT ICSC? NEW DOCUMENTS

Why is ICSC important?









- •A people-centered approach: a humanitarian response through a holistic lens for the people.
- •It pools knowledge and problem-solving capacity: with different knowledge and means, we understand and solve multi-faceted and large-scale humanitarian issues.
- Efficiency: access barriers (cost of transportation, time spent, risk exposure, etc...) are reduced.
- •**Reduced costs**: ICSC aims to lead to an effective and efficient response that will have a greater impact on the affected populations.



What is "Inter-Cluster / Sector Collaboration (ICSC)"?

This document is to be used as a guidance to help cluster/sector national coordination teams to initiate, implement and monitor Inter-cluster/sector collaboration at country level. The different steps follow the humanitarian program cycle to align intersectoral projects with other projects.

Please note, ICSC is replacing the previously used acronym, ISC.

#### 1. What is inter-cluster / sector collaboration?

Inter-Cluster/Sector Collaboration (ICSC)¹ refers to the **joint actions** carried out by relevant clusters/sectors **to coordinate joint responses with their partners** towards a common objective. Joint programs are delivered at the same time, in the same place, for the same people based on prioritization of needs to achieve a jointly agreed outcome.

ANNUAL

**MFFTING** 

2022



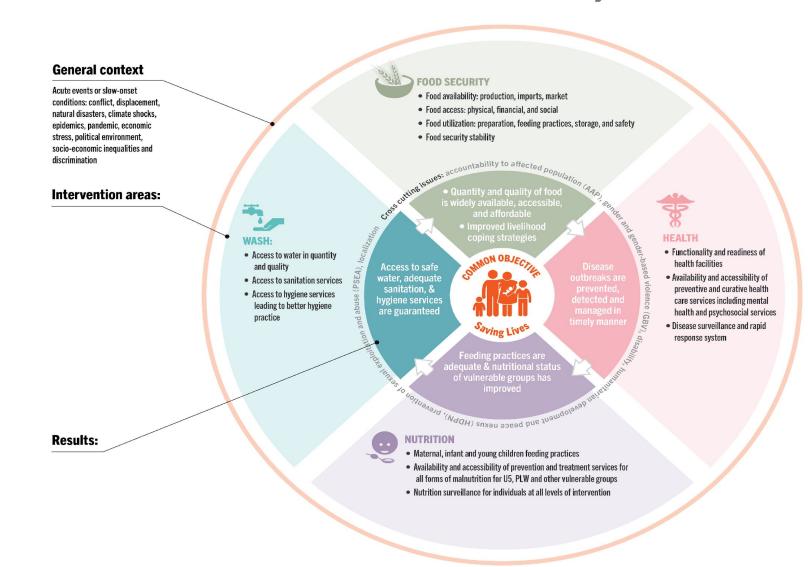
Date: 31.01.2023

#### HOW TO IMPLEMENT ICSC? NEW DOCUMENTS

2) A Framework towards a common objective



#### Inter-cluster/sector collaboration: our common objective



How to strengthen Intersectoral collaboration implementation?

Date: 31 01 2023

### **EXAMPLE OF ETHIOPIA-**





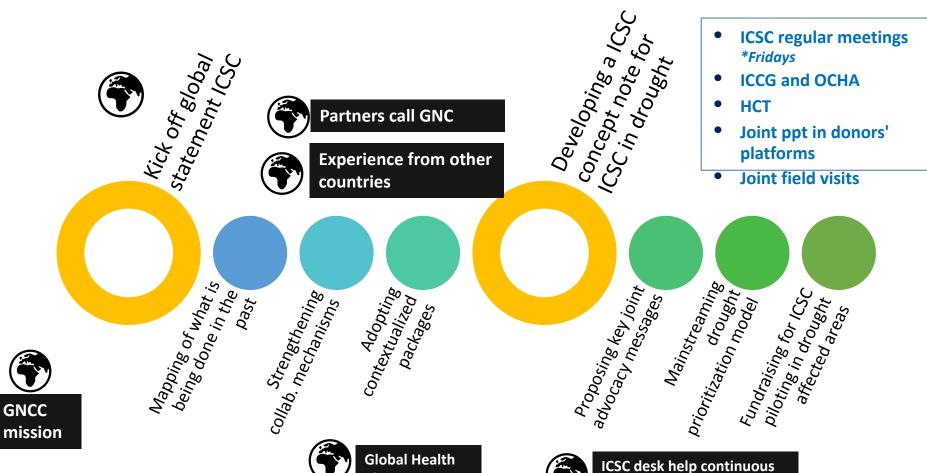
conversations and support







#### **KEY STEPS, OPPORTUNITIES AND CHALLENGES**



#### **Opportunities**

- Pooled funds allocation for integrated response
- Collective outcome in drought
- Drought prioritization model
- Integrated vision of EDRMC for humanitarian response
- Strong commitment from CLA, CC, donors and OCHA

#### **Challenges**

- Need of evidence and good M&E framework for implementation and expansion
- ICSC coordination needs (time dedication and lead)
- Cost of an integrated package concentrated in one geographical area can be considered expensive.

ANNUAL

**MEETING** 

2022

Global NUTRITION CLUSTER OUR FUTURE

Cluster

mission

### **EXAMPLE OF ETHIOPIA-**











#### **NEXT STEPS**

#### Subnational level



IDENTIFY A FORA
TO CONTINUE
WITH ICSC
APPROACH
BUILDING ON
GOOD
PRACTICES



MAPPING OF ICSC CAPACITY AND PRESENCE OF ALL SECTORS/ PARTNERS



REVIEW THE PACKAGE FOR BEING CONTEXT SPECIFIC



EVIDENCE BASED PRIORITIZATION AND TARGETING (LOCATIONS AND INDIVIDUALS)



LINK TO
DURABLE
SOLUTIONS AND
OTHER
SAFETY-NET
ACTIVITIES
(PSNP)



#### **National level**

- 1) Lessons learnt & findings from implementation phase of the ICSC package in drought affected areas
- 2) Adaptation and review of concept note (including coordination mechanisms)
- 3) Advocacy messages and fundraising for expansion
- 4) Expansion and scale up of ICSC to other affected areas



ANNUAL


MEETING 2022



ANNUAL MEETING 2022

OUR FUTURE

# OTHER COUNTRIES EXAMPLES:







nutritioncluster.net

And 7 ICSC e-learning modules to come in 2023

## SPECIAL CALL TO JOIN THE ICSC WORKING GROUP!

ICSC: rlozano@unicef.org

# THANK YOU





ANNUAL MEETING 2023

GNC Our Future

## Intersectoral Collaboration

Strengthening the Humanitarian Development Nexus through Consolidation of Humanitarian Platforms and Multi-sectoral Nutrition Response Planning in Myanmar

Mabasa Farawo – Myanmar Nutrition Cluster

GNC annual meeting- side event, January 31st

### PRESENTATION OUTLINE

- 1. Presentation Outline
- 2. Objectives/ Justification
- 3. Background Information Myanmar Nutrition Situation Pre-1 February 2021
- 4. Current Humanitarian Situation and Needs
- 5. Myanmar HNO 2022 versus 2023
- 6. Structure of the Myanmar Humanitarian Development Nexus (HDN) across platforms
- 7. Operational National and Sub-National Cluster Platforms
- 8. Multi-sectoral Response and Planning in Myanmar
- 9. Main Achievements for Nutrition HRP 2022
- 10. Shortcomings and Important Highlights
- 11. Recommendations



- To describe the Myanmar Nutrition Cluster's strengthening of the HDN following the conflict induced humanitarian situation in the country
- To demonstrate strengthening of HDN platforms' adaptation in responding to unfolding humanitarian crisis worsened by response impediments, conflict, low funding levels, etc.
- To make recommendations on the strengthening of the humanitarian development nexus in Myanmar

A strengthened HDN and a coordinated multi-sectoral nutrition response planning in Myanmar is critical to a sustainable development trajectory in a country blighted by a deepening humanitarian crisis. Therefore, deliberate efforts to strengthen HDN and multi-sectoral nutrition response planning fosters a quick recovery and sustainable development.

### **MYANMAR NUTRITION PRE-1 FEB 2021**

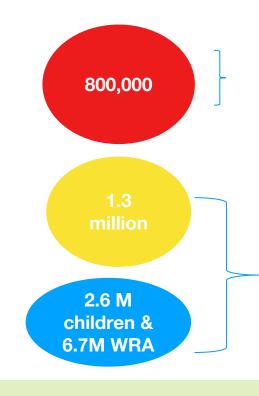
- High levels of undernutrition, worse in the conflict affected areas
  - Over 60% of wasted and stunted children live mainly in 5 states out of 15 states/regions





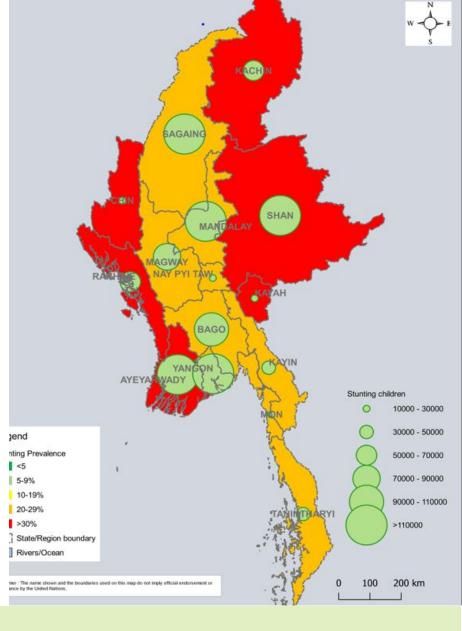


Anaemia



Needs screening and treatment with RUTF, RUSF

Possible to address by micronutrient supplementation and nutrition counselling



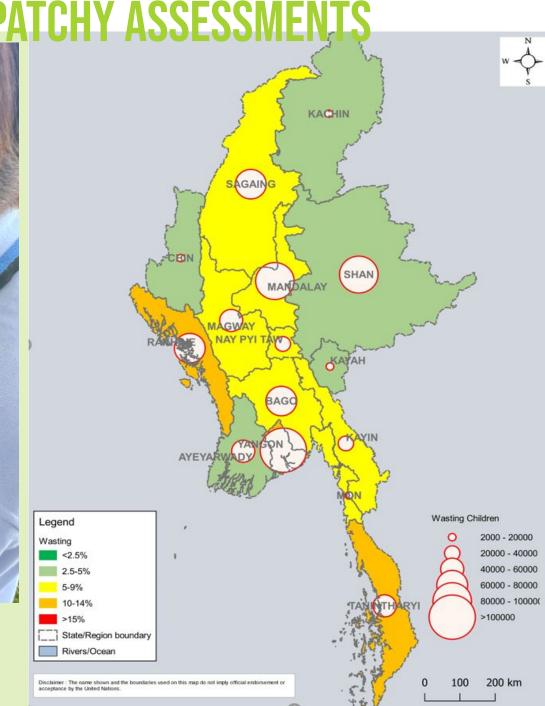
Strengthening Humanitarian Development Nexus Through Consolidation of Humanitarian Platforms & Multi-sectoral Nutrition Response Planning in Myanmar Date: 31.01.2023



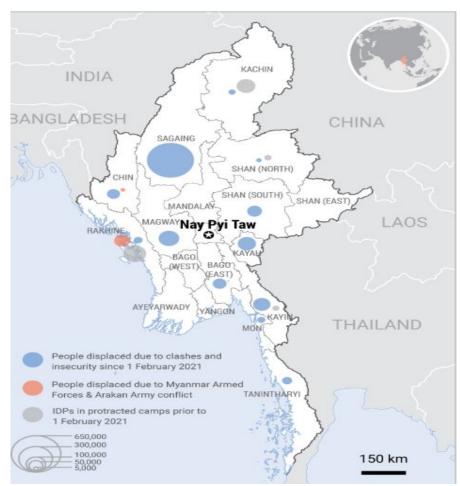
<u>NITARIAN SITUATION, PATCHY ASSESSMEN</u> CEN

• The Nutrition Situation in Myanmar, likely worsening in tandem with the expanding and deepening humanitarian situation

Absence of representative surveys a big problem, since the 2015/ 2016 DHS



### **CURRENT HUMANITARIAN SITUATION AND NEEDS**



Source: Myanmar Humanitarian Needs Overview (HNO) January 2023

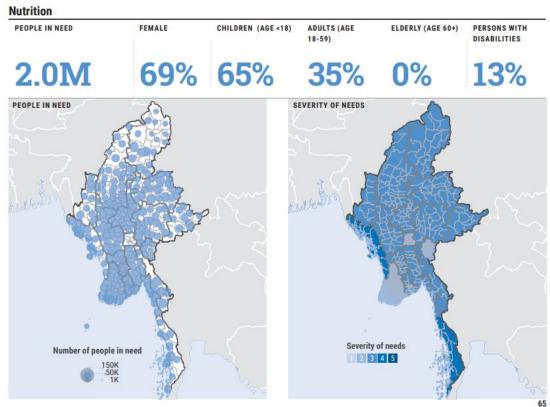
- 1.4 million persons displaced in Myanmar due to conflict
- 1.1 million were displaced after 1<sup>st</sup> February 2021 coup and 330,000 IDPs prior to February 2021
- Situation worsened COVID 19 pandemic, unstable macro-economic environment, high inflation and effects of global events
- Decreasing livelihood options, conflict induced disruptions of food markets, unemployment etc.
- Myanmar faces increasing malnutrition, >25% of a million wasted children living in states/ regions with the highest displacement
- 911,500 (441,500 IDPs + 470,000 stateless) mainly in states previously with high burden of malnutrition

Strengthening Humanitarian Development Nexus Through Consolidation of Humanitarian Platforms & Multi-sectoral Nutrition Response Planning in Myanmar Date: 31.01.2023

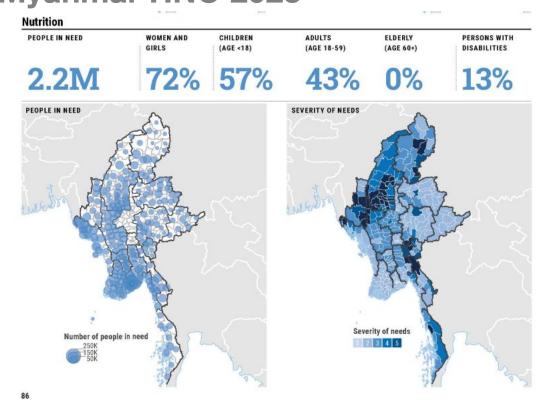


### **NUTRITION SECTOR'S HNO 2022 VS 2023**

#### **Myanmar HNO 2022**



#### Myanmar HNO 2023



Source: UNOCHA HNO 2022 and 2023

Strengthening Humanitarian Development Nexus Through Consolidation of Humanitarian Platforms & Multi-sectoral Nutrition Response Planning in Myanmar Date: 31.01.2023



#### N RESPONSE - STRUCTURE OF HDN STRENGTHENING ACROSS PLATFORMS

 Myanmar – Demonstrating strengthening of the humanitarian development nexus through consolidation of humanitarian platforms and multi-sectoral Nutrition Platforms in

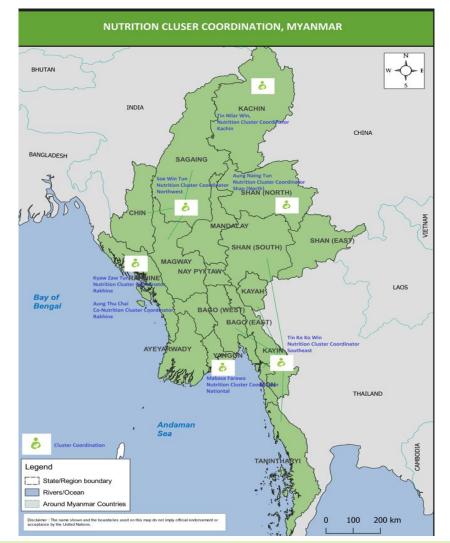
**Nutrition Cluster** Other Clusters/ AOR -Strategic Advisory Group WASH, Food Security. (SAG+) - NC and SNS Co-Health, Protection etc. chairs SAG+ Nutrition Platform SUN Networks Secretariat Nutrition (SNS) Cluster (NC) infant and SUN Networks TWG/ East: Shan State Young South-East: Kayin, Mon Focal points SUN Networks TWG/ Focal points Shan (north) has cluster Child and Kavah states and Food Security and Education and a few townships in Feeding/ Tanintharyi and Bago Livelihoods Assessment Shan (South) are in Integrated (East) regions and South East cluster Manageme Information SUN Networks TWG/ nt of SUN Networks TWG/ Focal points Management North: Kachin Focal points Acute West: Rakhine State (AIM) State Protection Malnutritio IYCF/IMA Northwest: Chin, Magway SUN Networks TWG/ Focal and Sagaing point

Strengthening Humanitarian Development Nexus Through Consolidation of Humanitarian Platforms & Multi-sectoral Nutrition Response Planning in Myanmar Date: 31.01.2023



2022

### COORDINATION - NATIONAL AND SUB-NATIONAL CLUSTERS - MYANMAR



| Operational<br>Level   | Areas Covered by Cluster                                       | Operational Status |  |
|------------------------|--|--------------------|--|
| National               | ational National   |                    |  |
| South-East:            | Kayin, Mon, Kayah States,<br>Tanintharyi & Bago (east) regions | Operational        |  |
| East                   | Shan state - Shan (north) and few townships in Shan (South)    | Operational        |  |
| North:                 | Kachin state only  | Operational        |  |
| West                   | Rakhine state only   | Operational        |  |
| North-West/<br>Central | Sagaing, Magway and Chin state - operational                   | Operational        |  |
| Central/Urban          | Yangon, Mandalay and<br>Ayeyarwady regions                     | Non-operational    |  |

Strengthening Humanitarian Development Nexus Through Consolidation of Humanitarian Platforms & Multi-sectoral Nutrition Response Planning in Myanmar Date: 31.01.2023



#### MULTI-SECTORAL NUTRITION RESPONSE PLANNING IN MYANMAR

|   | Multi-sectoral Nutrition Response Planning in Myanmar  | Comment/ Status   |  |  |
|---|--|---|--|--|
| 1 | Inter-cluster coordination group (ICCG) platform to support inter-cluster activities – supporting with advocacy etc. to HC/HCT       | Monthly or ad hoc meetings cross-sectoral   |  |  |
| 2 | Multi-sector Needs Assessment (MSNA) – Nutrition Cluster questionnaires contributed to the inaugural MSNA in Myanmar                 | Results obtained fell short/ not useful for HRP                                     |  |  |
| 3 | HNO/ HRP – PIN and target estimation for the nutrition cluster – based on MSNA and other proxy indicators from Food security Cluster | Baseline FS population used to estimate Nutrition Cluster PIN/ Target using NHNAC** |  |  |
| 4 | Nutrition Cluster budget included 7% protection mainstreaming, demonstrating multi-sectoral response planning                        | Multi-sectoral response planning demonstrated                                       |  |  |
| 4 | Accountability to affected populations (AAP) – Nutrition Cluster seconded partner as member of AAP Technical Working Group           | Joint discussions with GBV entered as well  |  |  |
| 5 | Joint Nutrition Cluster and Food Security Cluster programming and training in areas of common interest                               | Planning meetings held between the clusters   |  |  |
|   | NHNAC - Nutrition Humanitarian Needs Analysis Calculator, HNO - Humanitarian Needs Overview, HRP - Humanitarian Response Plan        |   |  |  |

NHNAC – Nutrition Humanitarian Needs Analysis Calculator, HNO – Humanitarian Needs Overview, HRP – Humanitarian Response Plan Strengthening Humanitarian Development Nexus Through Consolidation of

**Humanitarian Platforms & Multi-sectoral Nutrition Response Planning in Myanmar** 

Date: 31.01.2023



**ANNUAL MEETING** 

2022

#### **SUMMARY OF ACHIEVEMENTS FOR HRP 2022**

| Activity   | PIN       | Target    | Achieved | %   |
|------------|-----------|-----------|----------|-----|
| Overall    | 2,050,709 | 1,025,354 | 239,023  | 23% |
| SAM        | 49,346    | 39,477    | 4,734    | 12% |
| MAM        | 242,201   | 121,100   | 14,772   | 12% |
| Preventive | 2,050,709 | 1,025,354 | 219,877  | 21% |

NB: Preventive programs include micronutrient supplementation, Targeted/ Blanket supplementary feeding for under five children and Pregnant and Lactating Women (PLW)

- Underfunding experienced by the Nutrition Cluster 14% funded by December 2022
- Other challenges include access constraints, the looming NGO registration bill with punitive measures for non-compliance
- The total reach for the entire cluster was about 23%
- SAM and MAM treatment were at 12% and 12% respectively
- Preventive programs response was 21% achieved



### SHORTCOMINGS AND IMPORTANT HIGHLIGHTS



Strengthening Humanitarian Development Nexus Through Consolidation of Humanitarian Platforms & Multi-sectoral Nutrition Response Planning in Myanmar

Date: 31.01.2023

- A gap in recent and representative assessments in Myanmar
- Support has been provided by the GNC TST, however, more needs to be done locally
- Forecasting needs for the HRP entirely depended on proxy assessment results from food security and other clusters
- Funding needs to be increased for assessments/ coordination
- De facto authorities' buy-in is critical for meaningful assessments to be authorized and done



Future

### RECOMMENDATIONS



- Continued HDN activities
   strengthening across platforms e.g.
   Food Based Dietary Guidelines
   training, livelihoods options including
   cash transfers for all partners,
   co-locating interventions
- Joint planning activities to initiated and linkages established between humanitarian actors and development partners in Nutrition
- Advocacy for support to assessments/ representative surveys for nutrition (last DHS was 2015/16)

Strengthening Humanitarian Development Nexus Through Consolidation of Humanitarian Platforms & Multi-sectoral Nutrition Response Planning in Myanmar Date: 31.01.2023





ANNUAL MEETING 2022

GNC Our Future

# THANK YOU



ANNUAL MEETING

GNC Our Future

# Update on the development of the Joint Intersectoral Analysis Framework(JIAF) 2.0











Anteneh Gebremichael Dobamo, GNC NIS Helpdesk

## Background

- **Methodology for analysing multiple needs**: JIAF is a methodologically new approach to analysing the multiple needs of populations in crisis.
- Inherently intersectoral: It is intended to shift needs analysis from siloed and sector-centric perspective to intersectoral one.
- JIAF is not just a technical initiative: It is the direct result of the Grand Bargain commitments which sought to change the sector-centric nature of how needs analysis has been conducted.
- Governance wise, OCHA and the clusters lead the JIAF analysis in each crisis context to inform response plans.
- **Mixed results in the application of JIAF 1.0**: Since 2020 most HPC countries were using the JIAF Methodology. Various challenges in the process promoted the need for revisiting the methodology.

# The rationale for revision of JIAF: Findings of independent review and validation by Global Clusters and OCHA

- Ownership and buy-in: JIAF1.0 was rolled out without sufficient field testing and awareness raising.
- Lacked conceptual clarity and resulted in inconsistent application: Almost every country implemented JIAF differently in the 2021 HPC.
- The JIAF 1.0 process was heavy.
- Practicality: Complex to apply in data-poor countries.
- Outputs of the JIAF process were questionable :
- Severity scales and thresholds massively differ in their application and outcome from country to country.
- The intersectoral PiN estimation resulted in over or under-estimation of needs.

# JIAF 2.0 M-TWG Proposed changes I. Defined Analysis Outputs & Information Use:

- Formulation of analysis questions.
- Analysis Outputs

• Justification for the importance /application of analysis outputs

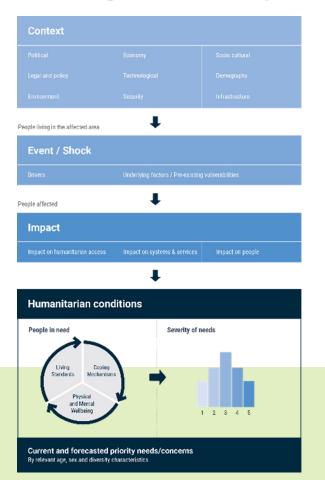
| # | QUESTION  | USE USE   | Topic of<br>Analysis      | Analysis Outputs                                      |
|---|---|---|---------------------------|---|
|   | How many people are in need?                    | Estimates the number of people facing a specific need. Informs decisions on the scale of the sectoral response.   |                           | Sectoral Population in Need                           |
| 1 | ow many people are in need.                     | Estimates the number of people facing needs irrespective of the type of need. Informs decisions on the scale of the overall response.   | Population in<br>Need     | Overall Total Population in Need                      |
| 2 | Where are people in need?                       | Location of those in need. Supports decisions on geographic prioritization.   |                           | Mapping of Population in Need (by sector and overall) |
| 3 | <b>How</b> severe are people's needs?           | Identify where sectoral response and resources are most urgently required and sectoral priority response objectives. Supports decisions on locations of sectoral response.                                      |                           | Sectoral Severities                                   |
| 3 |   | Identify where humanitarian interventions and resources are most urgently required for coordinated response by priority response objectives of saving lives, saving livelihoods and saving dignity.             | Severity                  | Intersectoral Severity                                |
| 4 | How do needs overlap?                           | Shows how the severities of different needs overlap and determine linkages across sectors, including analysis of co-occurrence of needs. This is done to inform more strategic and better coordinated response. |                           | Overlap of needs                                      |
| 5 | Who are the people in need?                     | Identifies key characteristics of those who are in need as to inform response targeting.  | Intersectoral<br>Analyses | Profile of those in need                              |
| 6 | What are the key characteristics of the crisis? | Identifies key characteristics of the crises to inform focus and modality of interventions.   |                           | Characteristics of needs                              |
| 7 | Why is this occurring?                          | Identifies drivers of needs to inform focus of interventions.   |                           | Drivers of needs Shocks and vulnerability             |



#### JIAF 2.0 M-TWG Proposed changes

II. Revised Analysis Framework and new tools to produce required analysis outputs.

**JIAF 1.0** 



**JIAF 2.0** 

Analysis Framework to produce required analysis outputs Process Joint & Intersectoral Humanitarian Needs Analysis: Analysis Framework & **Supporting Tools** Preparation Context and drivers Stage 1: Scope, Context and SCOPE, CONTEXT AND DRIVERS Drivers (Apr-Jun) Context, common drivers, and Shocks and Events JIAF analysis scope Vulnerabilities (aggravating and mitigating factors) Stage 2: Sectoral & Intersectoral Preliminary Analyses (Jun-Impacts (systems and general level) > Sectors & OCHA conduct preliminary Scope, analyses following common agreed scope, context and drivers JIAF Tool 1 5 Stage 3: Cross-check workshop (Aug-**HUMANITARIAN NEEDS**  Workshop session between sectors facilitate by OCHA for cross-check of SECTORAL ANALYSES Sectoral PiNs INTERSECTORAL ANALYSES preliminary sectoral and intersectoral analyses JIAF Tool 2 Analyses inform severity and sectoral key Magnitude Linkages, key issues Stage 4: Sectoral & Intersectoral Food Security (Overall PiN) and trends Final Analyses (Sept/Oct. ) (sector tools) (sector tools) (sector tools) (JIAF Tool 5) > Sectors & OCHA revise analyses as JIAF Tool 3 CCCM Education needed (sector tools) (sector tools) (sector tools) check, reconci Stage 5: Joint Intersectoral liation and Intersectoral Sectoral Education Health workshop (Sept. - Nov) alignment Severity (sector tools) JIAF Tool 4 Develop intersectoral needs analyses (overall PiN, key issues, overlaps &

linkages, and intersectoral severity)

# Next steps-2023









February:

Field Test of proposed tools and revised framework

March:

**Finalize Guidance** 

April:

Final endorsement of JIAF 2.0 guidance

April and 2024 HPC:

Capacity Building Helpdesk support Dissemination and Advocacy Use in 2024 HPC

#### Next Steps and Implications for GNC

The GNC strongly advocated (systematically) for nutrition sensitivity of the intersectoral analysis process. One key milestone is the Inclusion of Global Acute Malnutrition rate and U5 Mortality as major and common humanitarian outcome indicators for JIAF intersectoral severity analysis.

Reference Indicators for Intersectoral severity analysis

|                                  |  | 1 - Minimal   | 2 - Stressed   | 3 - Severe   | 4 - Extreme  | 5 - Catastrophic   |
|----------------------------------|--|---|--|--|--|--|
| HUMANITAR<br>IAN<br>CONDITIONS   | Life-<br>threatening<br>conditions<br>(actual or risk<br>of death) | Death Rate:<br>CDR <0.5/10,000/day<br>OR Under-five Death Rate<br>(USDR): <1/10,000/day                                 | CDR: <0.5/10,000/day OR U5DR: <1/10,000/day  | CDR: 0.5-0.99/10,000/day OR U5DR: 1-2/10,000/day OR > than usual   | CDR: 1-1.99/10,000/day OR U5DR: 2-3.99/10,000/day OR >2x reference Risk of death - TBD   | Death Rates<br>CDR: ≥2/10,000/day<br><b>QR</b> U5DR: ≥4/10,000/day<br>OR much greater than doubling of<br>baseline   |
|                                  |  | Acute Malnutrition Weight for heigh z-score (WHZ) <5% OR Middle Upper Arm Circumference (MUAC): <5% OR typical range    | Acute Malnutrition WHZ: 5-9.9% OR MUAC:<5% OR slight elevation  Number of civilians killed Deaths by conflict, violence or natural disasters> TBD  Epidemics Incidence of disease > TBD  | Acute Malnutrition OR WHZ: 10-14.9% OR MUAC:5-15% OR > than usual  | Acute Malnutrition OR WHZ: 15-29.9% OR MUAC: >10% OR much greater than usual OR >2x reference  | Acute Malnutrition  OR WHZ: 30% or higher  OR MUAC:>15%  OR much greater than doubling of baseline   |
|                                  |  | Number of civilians killed Deaths by conflict, violence or natural disasters> TBD  Epidemics Incidence of disease > TBD |  | Number of civilians killed Deaths by conflict, violence or natural disasters> TBD  Epidemics Incidence of disease > TBD  | Number of civilians killed Deaths by conflict, violence or natural disasters> TBD  Epidemics Incidence of disease > TBD  | Number of civilians killed by conflict, violence or natural disasters  Epidemics/Incidence of disease for selected diseases relevant to the local context  |
|                                  |  | harm to physical or mental  | 20% households/population have Increased vulnerability to physical, or dignity harm.  OR  Have Reduced ability to invest in livelihoods, reversible depletion of livelihood assets, and engage in stress negative coping strategies. | 20% households/population experience, or are at imminent threat of experiencing, high or above normal levels of physical, mental or dignity harm  OR  Have Accelerated depletion or erosion of livelihood assets and strategies and engage in crises negative coping strategies. | 20% of households/population experience or are at imminent threat of experiencing, critical physical, mental or dignity harm.  OR Engage in extreme depletion of livelihood strategies/assets and engage in emergency coping strategies. | 20% of households/population experience, or are at imminent threat of experiencing, extreme physical mental, or dignity harm.  OR Experience near or complete collapse of livelihood strategies/assets, & exhausted ability to cope. |
| SECTORAL DEPR<br>Overlap & Depth | IVATIONS   | Less than three sectors in category 2 or worse  | Four or more sectors in category 2 or worse  | Four or more (50%) in category 3 or worse  | Four or more sectors (50%) in category 4 or worse  | At least one sector in category 5 plus at least 3 (approx. > 40%) sectors in category 4  |

 The GNC will calibrate ( align) severity thresholds and scale to the JIAF 2.0 intersectoral severity reference scale.

Revision of the GNC Needs analysis guidelines and training packages.

In collaboration with JIAF
PMU duct training
(orientation webinars)

### JIAF resources

2023 JIAF Guidance | Assessment & Analysis Knowledge Management Platform (hpc.tools)

JIAF - Joint Intersectoral Analysis Framework

Nutrition Humanitarian Needs Analysis Guidance - ENG/FR/ES | Global Nutrition Cluster





ANNUAL MEETING 2022

GNC Our Future

# THANK YOU